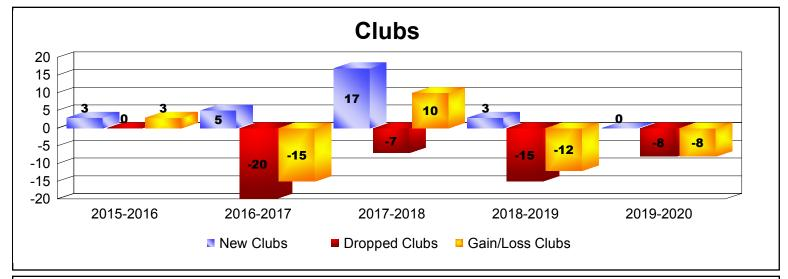
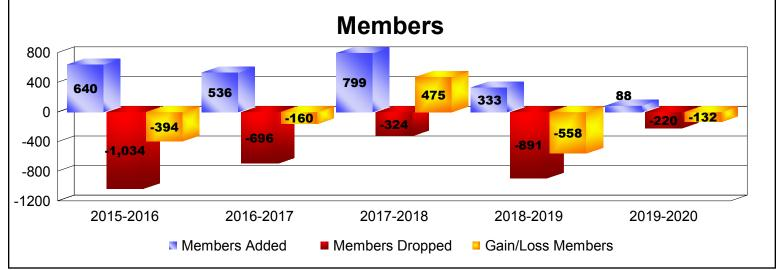
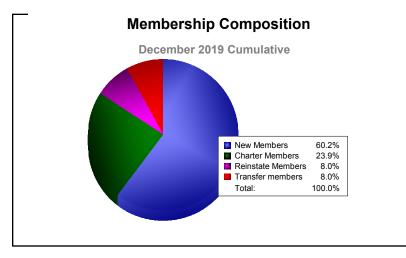
District 305 S

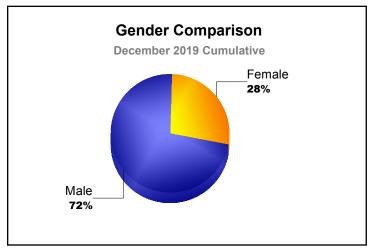
As of December 2019 Cumulative

Year	New Clubs	Dropped Clubs	Gain/ Loss Clubs	New Members	Charter Members	Reinstate Members	Transfer Members	Total Member Added	Total Members Dropped	Gain/ Loss Members
2015-2016	3	0	3	150	310	149	31	640	-1034	-394
2016-2017	5	-20	-15	380	116	22	18	536	-696	-160
2017-2018	17	-7	10	369	357	54	19	799	-324	475
2018-2019	3	-15	-12	120	93	116	4	333	-891	-558
2019-2020	0	-8	-8	53	21	7	7	88	-220	-132
Average	6	-10	-4	214	179	70	16	479	-633	-154









MBR0065 Page 1 of 1 1/6/2020 4:34:44AM